

### 6 Point Socket



### Air Filter Element



### Alternator



# Anti-freeze/Coolant Tester



# Ball Bearing



## Brake Pedal



#### Combination Wrench




#### Crowfoot Wrench



# Discharge Chute



# Drain Plug



# Engine Oil Dipstick / Fill Cap



# Fire Extinguisher




### Front Tire



# Fuel Fill Cap




### Fuel Filter



## Fuel Tank



## Fuse




### Garden Hose Nozzle



# Grass Clippers



# Headlight



## Hydraulic Control Levers



# Ignition Switch



## Lawn Mower Gauge Wheel



### Mower Deck



### Mower Deck Height Adjustment



## Muffler



### Park Brake Control Lever



# Phillips Screwdriver




### PPE (Personal Protective Equipment)



## PTO (Power Take Off) Switch



### Rear Tire



## Reflector



### Roller Chain



## ROPS (Roll-Over-Protective-Structure)



# Rotary Mower Blade




# Seat Safety Switch




#### Slotted Screwdriver



# Spark Plug



## Spark Plug Wire



## Tail Light



#### Throttle Control Lever



### Tire Tube



### Torque Wrench



### Torx Screwdriver



#### Universal Joint



#### Valve Core



### Valve Stem



## V-Belt Pulley



### Warning Label



## Wheel Lug Bolt

