March 13, 2025

#### Dear 4-H Dairy Exhibitor:

As you prepare your dairy project, please read over this letter carefully to ensure that you're meeting all the requirements for the project. Also, be sure to read the Livestock section of the handbook for all terms and conditions. As always, if you have any questions, don't hesitate to contact Dairy superintendent, Rick Adler, at 812 483-5960 or the Purdue Extension Office at (812) 867-4935.

#### **Animal Identification:**

Enclosed you will find the animal ID instructions to identify your animals in 4-H Online. Ensure that your animals have met the animal ID requirements listed below. You can find a video on animal ID at <a href="https://extension.purdue.edu/4-H/projects/animal-identification.html">https://extension.purdue.edu/4-H/projects/animal-identification.html</a>.

Species	County Fair Requirements	State Fair Requirements	Deadline
Dairy Cattle	840-RFID tag	840-RFID tag <b>and</b> animal's registered name and registration number (or dam's registration number) <b>and</b> DNA Hair Sample	May 15

# Animals not enrolled by May 15 cannot be exhibited at the county or state fair.

If you plan to take dairy to the **State Fair**, DNA hair samples are required to be turned into the Purdue Extension Office by May 15 in a specific envelope. Instructions are enclosed. You can find video instructions at <a href="https://extension.purdue.edu/4-H/projects/animal-identification.html">https://extension.purdue.edu/4-H/projects/animal-identification.html</a>. Envelopes may be obtained from the Purdue Extension Office. DNA hair samples are not required for animals that are only shown at the county level.

#### **Dairy Tags**

You are responsible for tagging your own animals. The tag MUST be in the animal's ear by the deadline listed above. Tags can be purchased at the Purdue Extension Office. You can either drop by to pick up tags or call in advance so they're ready when you stop by. RFID tags cost \$2. Please bring your premise ID number when you purchase RFID tags. We are required to send this information to the Indiana Board of Animal Health. If you need help tagging, please contact Superintendent Rick Adler.

#### Lease Agreements:

If you are leasing your animal, 4-H members are required to submit a copy of their Animal Lease Agreement to the Purdue Extension Office by **May 15.** A sample lease agreement is available online <a href="https://tinyurl.com/leaseagreementanimal">https://tinyurl.com/leaseagreementanimal</a> OR at the Purdue Extension Office.

#### Indiana 4-H Quality Livestock Care Training:

To exhibit beef cattle, dairy cattle, dairy goats, meat goats, poultry, pygmy goats, rabbits, sheep, and swine, 4-H members must be certified through the Indiana 4-H Quality Livestock Care training OR the online Youth for the Quality Care of Animals program (YQCA) by **July 1**. You can find details on trainings on the enclosed flyer.

#### Premise ID Number:

All 4-H members exhibiting animals at the fair must have a premise ID number for the location where their animals are kept. Registering your premises may be done online, at no charge, and takes only about 5 minutes. If you need a premise ID, visit the Indiana State Board of Animal Health's (BOAH) website: <a href="www.in.gov/boah">www.in.gov/boah</a> and click on "Premises Registration". You will need this number when entering your animals into 4-HOnline.

#### State Fair Information:

Information about State Fair entries and the electronic entry forms can be found online at <a href="http://www.indianastatefair.com/state-fair/competitionscontests/4-h-competitions/">http://www.indianastatefair.com/state-fair/competitionscontests/4-h-competitions/</a>. Be sure to carefully read the State Fair requirements to ensure that your animal meets the requirements and you understand the fee schedules.

Don't hesitate to contact our office or your Superintendent with questions.

Sincerely,

Megan Hoffherr

4-H Youth Development Extension Educator

Megan Hoffberr

Enclosure: 4-H Online Instruction Sheet, DNA Hair Sample Instructions, QLC flyer Shared/4-H Livestock/Dairy/ Dairy Letter 25



#### Animal Identification

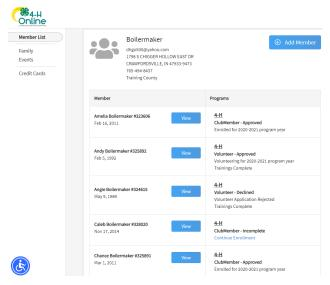
4-H members (Grades 3 – 12) must identify all Beef and Dairy Cattle, Goats, Horses, Llamas, Sheep and Swine in the 4-H Online system by the species deadline or earlier county deadline if applicable to be eligible for exhibition.

 Beef and Dairy Beef Steers, Beef Heifers, Beef/Dairy Feeder Calves, Dairy Cattle, Goats, Horses, Llamas, Sheep, and Swine must be entered into 4-H Online no later than May 15, 2025.

#### Animal Identification in 4-H Online

Please complete the following steps to identify your livestock in the 4-H Online system.

- 1. Login to your family profile at: <a href="https://v2.4honline.com">https://v2.4honline.com</a> using your family email address and password associated with your 4-H enrollment record.
  - a. If you have forgotten your password, please use the 'Reset password' option on the 4-H Online login page, and you will be sent a new temporary password.
  - b. If you have forgotten your family email address or turned in a paper 4-H enrollment form, please contact your local Purdue Extension Office for assistance.
- 2. Click View next to the Member's record for whom you would like to add an animal



- 3. Click Animals in the navigation pane.
- 4. Click the blue "Add an Animal" button. (even if you have previous year animals that can be registered again, click "Add an Animal")





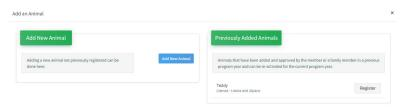


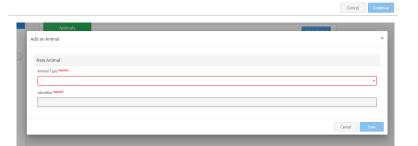
#### Extension - 4-H Youth Development



### **Animal Identification**

- 5. Click on "Add New Animal" to start adding a new animal **or** if you have animals that carry over from the previous year you "**Register"** those. Animals that can be registered from previous years **must be REGISTERED** every year by completing this step. You cannot select a previous year and assume they are there. Animals that carry over are Dairy Cattle Females, Horse&Pony, Llama&Alpaca, Dairy Goat Females, and Pygmy Goats (move onto step 9 if registering previous animal).
- 6. Select the appropriate animal type from the drop-down menu.
- 7. Enter the required Tag, Tattoo, or Animal Name as directed for the first step that will then allow you to proceed to the remaining identification process. (see Key)
- 8. Click Save.





## Key

Required Identifier	What do I put in this field?
Tag	5-digit County Tag
Tag	5-digit County Tag
Tag	Calf's tag
Tag	5-digit County Tag
Tattoo	Tattoo
Tag	5-digit County Tag
Animal Name	Animal's name
Tattoo	Tattoo
Tattoo	Tattoo or NA (if not applicable)
Tattoo	Tattoo or NA (if not applicable)
Tattoo	Tattoo, Microchip, or Scrapie ID
Animal Name	Animal's name
Animal Name	Animal's name
Tag	5-digit County Tag or Scrapie ID (commercial ewes) or registration number(breeding ewes)
Tattoo	Earnotch (Pig's Right Ear-Pig's Left Ear)
Tattoo	Earnotch (Pig's Right Ear-Pig's Left Ear)
	Tag Tag Tag Tag Tag Tattoo Tag Animal Name Tattoo Tattoo Tattoo Tattoo Animal Name Animal Name Tag

- 9. Read the on-screen instructions for Animal ID requirements for County Fair and Indiana State Fair Exhibition.
- 10. Click on the button "Show Questions" after reading the instructions.
- 11. Required fields are indicated, but be sure to complete all other visible fields as applicable.
- 12. Click next once completed. If animals have been carried over, the ID information will already be there.
- 13. Upload any files if required or necessary for the particular Animal type. For animals that are carried over, new photos and files must be uploaded each year.
- 14. Click next once completed.
- 15. Review the entered information. Use the Back button at the bottom of the page to return to the previous screen to make corrections if needed.
- 16. Once the entered information is correct and reviewed, click the Submit button.
- 17. The animal information will display on the screen with the status, created, modified, and submitted date and time stamp (local time). You will also receive a confirmation email upon submission.
- 18. To add more animals for the same member repeat steps 3-17. To add animals for another member return to the Member List and View another member.

\*\*Note\*\* Members are able to edit Animal ID information until the species specific Animal ID deadline of **May 15, 2025**. Click on the Animals tab from your account at any time to view the status for all of the animals for a member in the family.

## Family Enrollment of Animals

Animals are automatically co-enrolled within the same family (Siblings and step-siblings). The animals may be identified under a single 4-H member in 4-H Online and be exhibited by a different sibling listed in the same family profile. With this capability in 4-H Online, animals do not need to be entered under each 4-H member in the family. The exhibit management program will allow a member to select to exhibit any animal identified by the family in 4-H Online. It is suggested that at least 1 animal be identified by each member enrolled in the project.



# INDIANA 4-H QUALITY LIVESTOCK CARE

To exhibit BEEF CATTLE, DAIRY CATTLE, SWINE, SHEEP, MEAT GOATS, DAIRY GOATS, PYGMY GOATS, POULTRY, and RABBITS,

4-H members must be certified through the Indiana 4-H Quality Livestock Care training **OR** the online Youth for the Quality Care of Animals program (YQCA) by July 1, 2025.

- 1 This certification must be done an annual basis
- 2. Members must be registered **BEFORE** attending a training
- 3. Members may attend any training dates listed on this flyer

  OR a training in another county

**OR** complete the online YQCA training

**Training Dates** 

**Training Locations** 

To register for the Indiana 4-H Quality Livestock Care program, please use <a href="https://QLC25.4honline.com">https://QLC25.4honline.com</a>. Cost for the program is \$3.

Those planning to be certified through the YQCA program, will register at <a href="https://www.yqcaprogram.org">www.yqcaprogram.org</a> and will present their completion certificate to their 4-H Educator.

If you need to request special accommodations, please contact the Purdue Extension office at (812) 867-4935.



#### **Beef and Dairy Cattle DNA Hair Sample Collection Instructions**

Please read instructions completely before beginning process. This is required for all beef and dairy cattle (market steers, market heifers, registered heifers, commercial heifers, dairy feeder steers, dairy heifers and dairy cows) that you want eligible for the 4-H beef cattle show and 4-H dairy cattle show at the Indiana State Fair. Collection Envelopes are available from your County Extension Office. Samples are due to your local Extension Office by May 15<sup>th</sup>.

- 1. Gather supplies (brush, pliers and collection envelopes) and secure animal in a chute/head-gate. Use the brush to clean the tail switch area by removing dirt and other contaminants. Make sure area is dry before collecting hair.
- 2. Be sure pliers are clean and dry. Place the pliers close to the tail and <u>pull</u> enough hair such that the sample is about the size of a pencil.
  - a. Be sure to pull the hair directly away from the animal, not at an angle. This will allow the follicle to come out with the hair.
  - b. Do not cut the hair from the animal as the roots must be present for DNA analysis.
- 3. Repeat process, 2-3 pulls may be necessary to get enough hair (a minimum of 30 hairs).
- 4. Visually inspect hairs to ensure follicles are attached. If follicles are not present, discard sample and start over.
- 5. Place the sample directly into the self-sealing collection envelope and complete the appropriate information on the front of the envelope. Avoid touching the hairs and using plastic bags.
- 6. Repeat the process for remaining animals. Clean/disinfect pliers and hands between collections to prevent contamination of sample. Animals that are co-enrolled with siblings only need one sample. Just be sure to list all siblings on the envelope.
- 7. The sealed collection envelopes with the information completed on the front of envelope should be turned into the County Extension Office at the same time as the animal ID deadline in Indiana 4-H Online: May 15<sup>th</sup> for market steers, market heifers, registered heifers, commercial heifers, dairy feeder steers dairy heifers and dairy cows (or earlier deadline set by county).
- 8. Please refer to the Indiana State Fair 4-H Entry Book for more information on DNA and other project requirements.
- 9. A "how-to" video is available on the Indiana 4-H Beef and Indiana 4-H Dairy Project pages: <a href="https://extension.purdue.edu/4h/Pages/project.aspx?proj=2">https://extension.purdue.edu/4h/Pages/project.aspx?proj=2</a>

For questions about this process or 4-H beef or 4-H dairy cattle ID, please contact your county 4-H Educator, or Courtney Stierwalt (dickerso@purdue.edu).

 $Agricultural\ Administration\ Building\ |\ 615\ W\ State\ Street\ |\ West\ Lafayette,\ IN\ 47907-2053\ |\ (765)\ 494-8422\ |\ extension.purdue.edu/4h$