

Enrolling in 4-H Online as a Returning Adult Volunteer

Logging in to an Existing 4-H Online Account

- If you had an account in 4-H Online version 1.0, go to http://v2.4honline.com.
- 2. Enter your email address and password.
- 3. Click Sign-In
- 4. Continue to Youth and Mini 4-H Member Enrollment to reenroll youth members, to Adult Enrollment to re-enroll Adult members or to Adding New Members to add new Family Members.

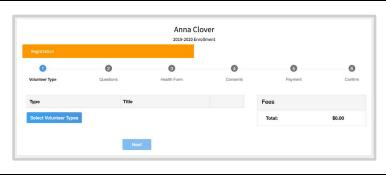
If you have forgotten your password, click "Reset Password?" to receive an email with a link to set a new password.



Adult Volunteer Enrollment

If you are returning to 4-H, your Volunteer record will be listed on the family Member List. Click "Enroll Now" under the Program in which you would like to enroll. If you receive a message that you are unable to do so, click View next to your name and enter your birthdate. You will then be able to enroll yourself.

Click Select Volunteer Types
to indicate how you are
planning to participate in the
program throughout the year.
At least one Volunteer Type is
required and a volunteer can
select more than 1.

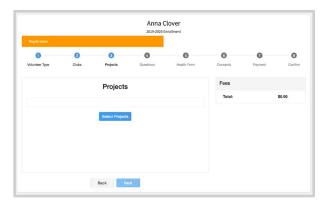


2. Select a Volunteer Type Add Volunteer Type Volunteer Type Activity Volunteer Club Volunteer Project Volunteer Add Volunteer Type 3. Click Add next to your Volunteer Type Volunteer Type Role. Club Leader 4. Repeat steps 1-4 for each Anna Clover Volunteer type that you would like to participate as. 5. Click the small trash can icon to remove any Volunteer Types. 6. Click Next. *Note if you did not select A Club or Project Volunteer type you can skip to step 15.* 7. If you have selected a Club Anna Clover Volunteer Type, click "Select Clubs" to choose the Clubs with which you would like to Volunteer. NOTE: If you did not select a Club Back Next Volunteer Type, you will not see this screen. 8. Select the County, Club and Add Clubs Volunteer type that corresponds with the Club in Bowie which you would like to participate. 9. Click Add next to the Club. 10. Repeat steps 8-10 for each Club in which you would like to participate. CLOSED DeKalb 4-H Club

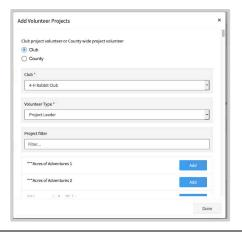


11. If you have selected to participate as a Project leader, you will be prompted to select a Project. Click Select Projects.

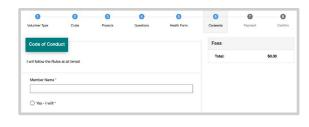
NOTE: If you did not select a Project Volunteer Type, you will not see this screen.



- 12. Select Club if you are a project leader for a specific Club, and select the Club. Then select the Project Volunteer Type that best describes your involvement.
- 13. If you are a Project Volunteer for the entire County associated with your Family Profile, select County.
- 14. Click Add next to the Project that you will be working with.
- 15. Click Show Questions.
- 16. Complete the Questions section.
- 17. When you are finished, click the Next button.
- 18. Complete the Consents.
- 19. Click Next at the bottom of the page.









20. Payment is not necessary for Anna Clover Adult Volunteers. Select Next at the bottom of the page. 21. Click Submit. Anna's Enrollment **Volunteer Training** You will see a Training tab upon submitting enrollment. Click the title of a lesson to begin. You must complete all 4 lessons to pass and be approved as a volunteer. LESSON TITLE Completion of all 4 lessons will take 1. Welcome Video just less than under an hour. You can 1 2. Volunteer Orientation ** exit at any time and come back to 3. Youth Safety and Reporting Child Abuse Train complete, but know you will not be approved until all lessons are finshed. Launch the course and allow each training to completely run through all slides before exiting. Click here to launch the course. **Note** on lessons 2-4 you cannot skip through the slides, you must go Return to 4-H Online through each one as it follows to get credit at the end. Also if prompted to click NEXT or CONTINUE at the end of each one do so until it takes you back



to 4-H Online.